

THE IRON FOUNDRY

INTRODUCING **THE IRON FOUNDRY**

Designed to complement the historic character of The General, The Iron Foundry's iconic exterior and spacious, modern interiors provide residents with the ultimate city lifestyle.

The six storey Iron Foundry comprises 16 apartments, maximising their spectacular views over Bristol. The first new addition to The General, this new building complements the rich heritage of the former General Hospital.

All but one of these new homes offer large extensively glazed one, two and three bedroom terraces or balconies and underground parking, with internal apartment finishes of exemplary quality. The floor-to-ceiling windows create light, modern spaces in a unique location, allowing residents to enjoy their contemporary new home alongside historic surroundings just moments from Bathurst Basin.



COMPUTER GENERATED IMAGE IS INDICATIVE ONLY

A NEW COLLECTION OF 16 DISTINCTIVE APARTMENTS

THE IRON FOUNDRY 3


"AN ICONIC DESIGN, **BLENDING HISTORIC CHARM WITH** CONTEMPORARY **ELEGANCE**"

HELEN MOORE MANAGING DIRECTOR

From the early 19th century, the site of the General Hospital was home to an iron foundry as well as other industrial buildings. Boosted by the successful shipbuilding trade of the area, the demand for iron and steel fuelled the economic prosperity of Bristol at the time. This new addition to The General acknowledges the historical importance of the site to the local area.

The Iron Foundry apartments are housed within an elegant steel and glass structure. The external architecture complements the existing hospital building with its cast iron balconies and creates a strong visual link between the two buildings.

The Iron Foundry occupies a unique location, offering exceptional views across the River Avon, Bathurst Basin and beyond. Designed to offer an exceptional level of luxury, these homes boast a stylish and contemporary Designed by award-winning architects Purcell, specification, whilst enjoying the charm and heritage of the waterside grounds.



STUNNING
VIEWS
ACROSS
BATHURST
BASIN TO
BRISTOL
CITY CENTRE







Each apartment at The Iron Foundry benefits from extensive glazing maximising the spectacular views across the River Avon, Bathurst Basin and beyond.














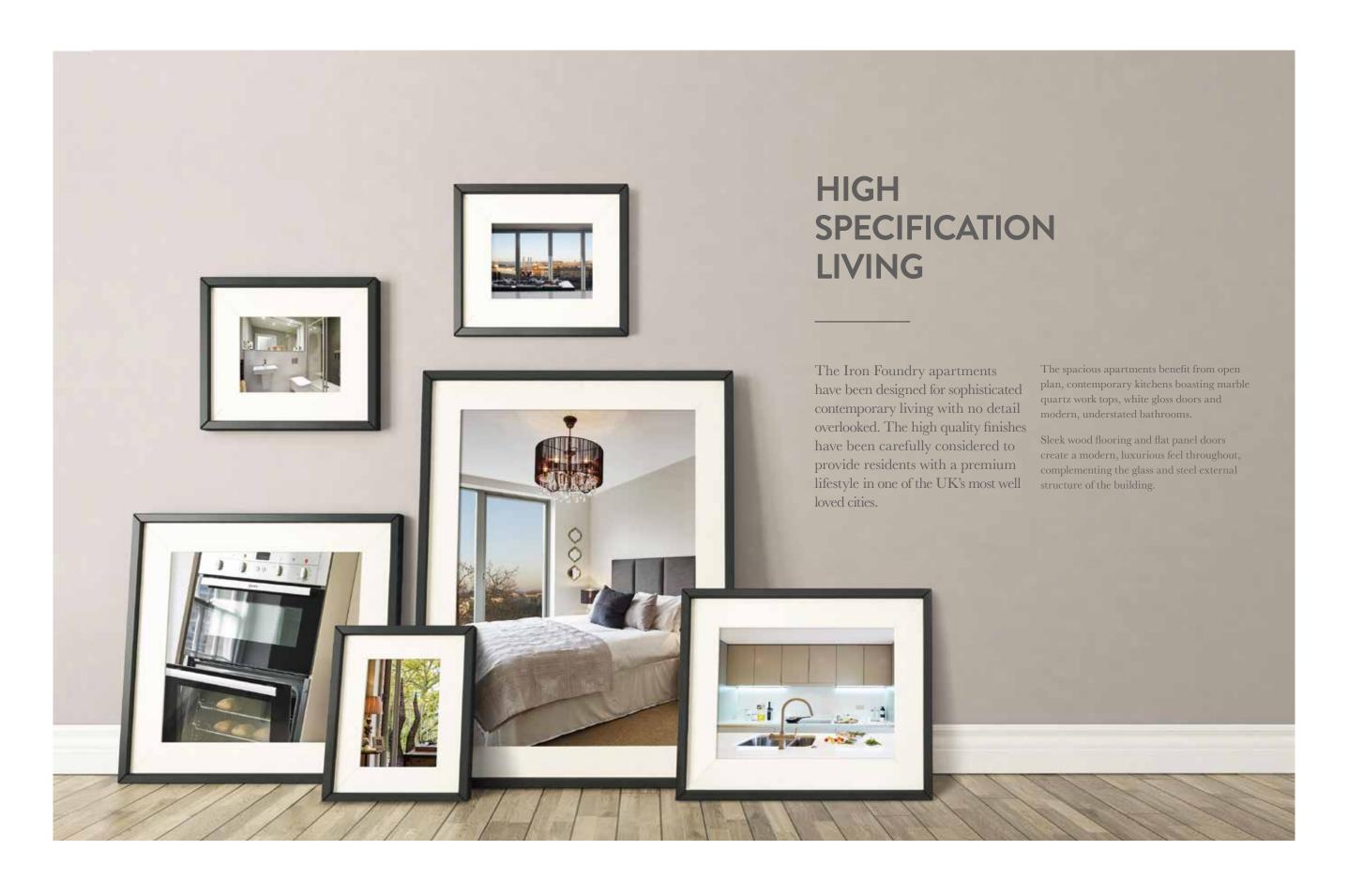
A STRIKING ADDITION TO THE GENERAL



Situated adjacent to the iconic octagonal tower at The General, the Iron Foundry's glass and steel structure is sympathetic to its historic surroundings whilst being an exceptional design in it's own right. The new landscaped garden terrace with water feature provides both a walkway for residents between the two buildings and a viewing space to Bathurst Basin.

COMPUTER GENERATED IMAGE IS INDICATIVE ONLY

THE IRON FOUNDRY 11



SALES & MARKETING SUITE THE GENERAL GUINEA STREET BRISTOL BS1 6SY

CITYANDCOUNTRY.CO.UK SALES@CITYANDCOUNTRY.CO.UK +44 (0) 117 92 55 333



DISCLAIMER

The information in this document is indicative and intended to act as a guide only. Due to the City & Country policy of continual improvement, the finished product may vary from the information provided and City & Country reserves the right to amend the specification. This development includes communal land and/or shared facilities. A management company will be set up by City & Country to ensure that these areas are continually managed to a high standard. Product related images contained within this brochure are from other City & Country developments and do not necessarily relate exactly to the specification for The General. This information does not constitute a contract, part of a contract or warranty.

Designed & produced by Sectorlight (1605487) +44 (0)20 7264 7700 sectorlight.com March 2016.

